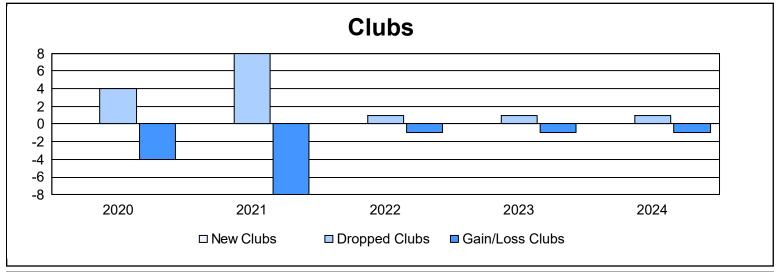
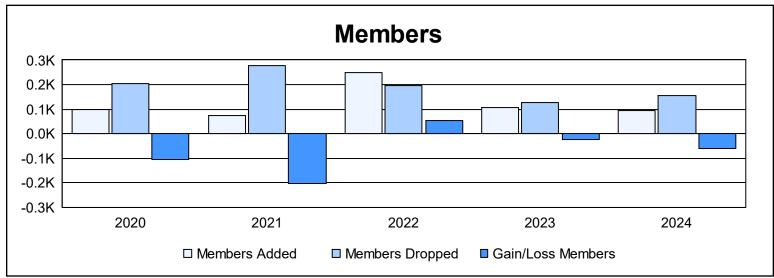
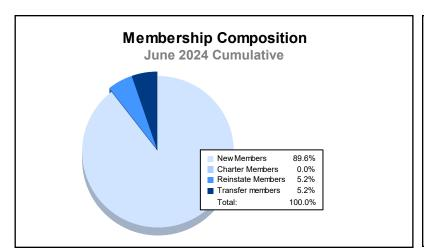
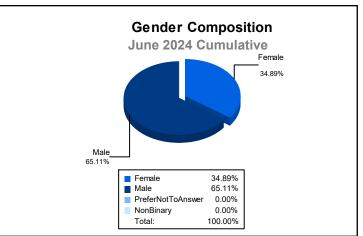
District 2 A1 As of June 2024 Cumulative

Year	New Clubs	Dropped Clubs	Gain/ Loss Clubs	New Members	Charter Members	Reinstate Members	Transfer Members	Total Member Added	Total Members Dropped	Gain/ Loss Members
2019-2020	0	4	-4	93	0	2	3	98	204	-106
2020-2021	0	8	-8	65	0	4	4	73	276	-203
2021-2022	0	1	-1	146	2	98	3	249	194	55
2022-2023	0	1	-1	98	0	4	3	105	128	-23
2023-2024	0	1	-1	86	0	5	5	96	155	-59
Average	0	3	-3	98	0	23	4	124	191	-67









MBR0065 Page 2 of 2 9/11/2024 1:35:56PM